

RFT# 4234 - Addendum #1 Window & Cladding Replacement Dutch Settlement Elementary

To: All Bidders

Date: May 21, 2024

From: Nancy Rideout, Purchasing Manager

Office: (902) 464-2000 ext. 2222

Email: nrideout@hrce.ca

The bid documents shall be amended, and new drawings and clauses added, and shall become part of the contract documents as follows:

The closing date for this competition is extended till May 24, 2024 – 2pm (ATL)

- 1.) ADD New Drawings;
 - a. E-101 Floor Plan Electrical
 - b. E-102 Electrical Elevations and Specification
- 2.) Doors 111 and 112 are tagged on elevation 2/A205 as "New Aluminum Door" and on door schedule A600 they are listed as type "A.2" (Double aluminum doors in aluminum frame). Door schedule A600 also notes Doors 111 and 112 as "Insulated hollow metal" doors in "Thermally broken pressed steel" frames. Please clarify in an addendum if doors 111 and 112 are to be aluminum or steel.

Response:

Doors 111 and 112 to be aluminum doors with thermally broken aluminum frames.


- **3.)** General Contractor is to carefully remove existing window blinds and re-install at end of project.
- **4.)** General Contractor is to provide zippered dust barrier at corridor, sealed to floor, ceiling and walls for duration of construction.
- **5.)** General contractor to ensure all furniture and equipment in the work area is protected from dust and debris at all times during the course of consultation.

- **6.)** General contractor is responsible for providing on-site washroom facilities.
- **7.)** Elevation 2/A201;
 - a. Provide new 8"x8" vent grill in infilled wall assembly at oil tank storage room.
- **8.)** General Contractor to provide new paint to existing steel handrails at front entry doors.
- **9.)** General Contractor to remove and replace existing canopy over entrance door with new, construction and finishes to match existing.
- **10.)** General Contractor to remove existing wood soffits at eaves and replace with perforated pre-finished aluminum, colour white.
- **11.)** General Contractor is responsible for carefully un-clipping existing communications cable from wall surface and re-installing on new cladding. Cable is to remain in service at all times and not to be disconnected.

End of Addendum #1

Signature Company Name






GENERAL NOTES THIS DRAWING IS THE PROPERTY OF SP DUMARESQ ARCHITECT LTD. AND MAY NOT BE USED OR REPRODUCED WITHOUT EXPRESSED WRITTEN APPROVAL. THE CONTRACTOR SHALL VERIFY ALL LEVELS AND DIMENSIONS ON SITE AND REPORT ALL DISCREPANCIES TO THE ARCHITECT BEFORE BEGINNING WORK. DO NOT SCALE DRAWING. USE FIGURED DIMENSIONS ONLY. THE

CONJUNCTION WITH CONTRACT DRAWINGS AND SPECIFICATIONS. IF DIMENSION DOES NOT MEASURE 1" DRAWINGS IS NOTE
PRINTED TO SCALE

DATE # ISSUE MAY 17, 2024 1 ISSUED FOR ADDENDUM

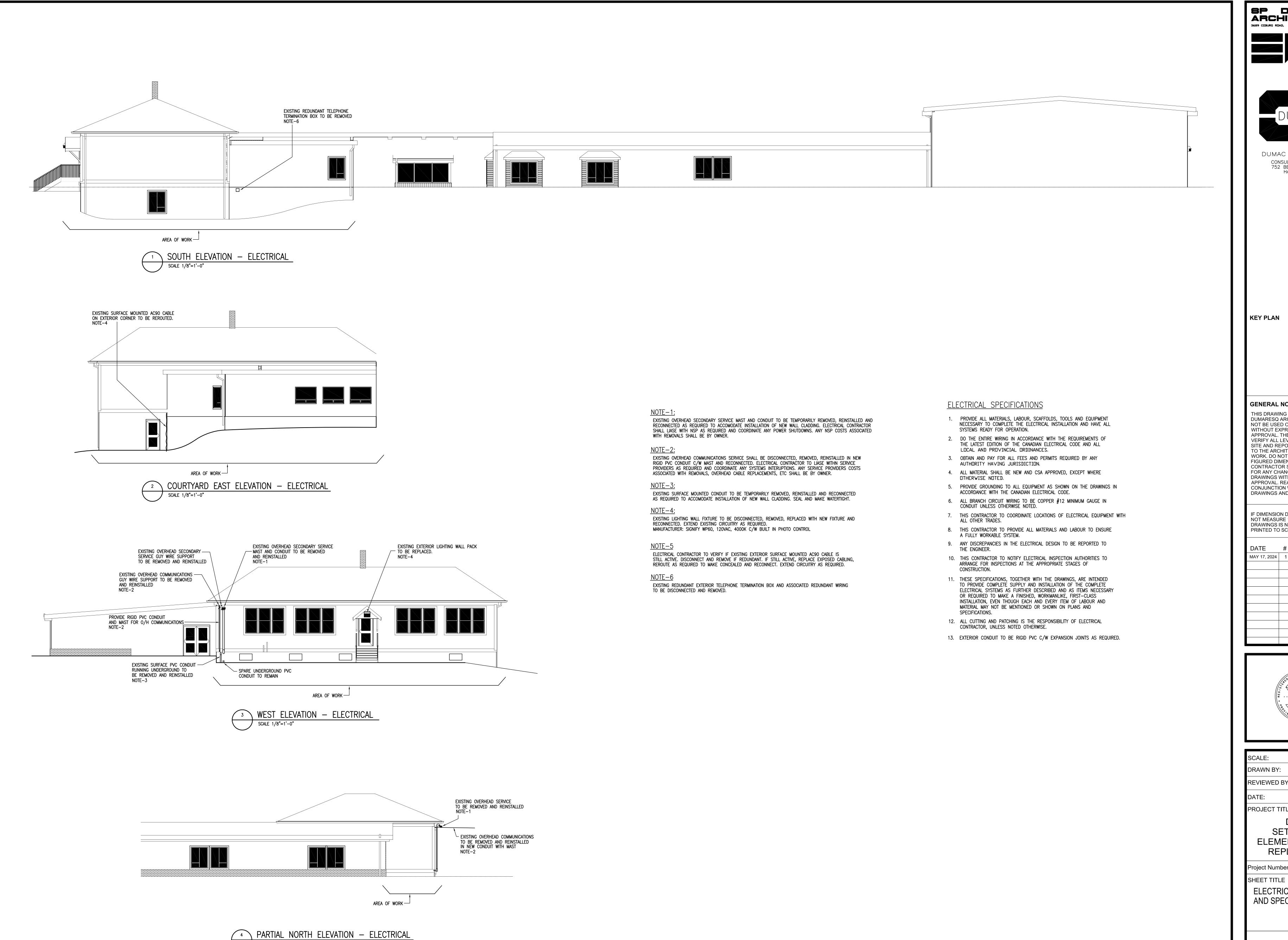


SCALE:	AS NOTED
DRAWN BY:	STAFF
REVIEWED BY:	STAFF
DATE:	MAY 2024
PROJECT TITLE	
DUTCH	

SETTLEMENT ELEMENTARY ROOF REPLACEMENT


Project Number SHEET TITLE FLOOR PLAN ELECTRICAL

E-101



SCALE 1/8"=1'-0"

SP DUMARESQ ARCHITECT LTD




DUMAC ENERGY LTD. CONSULTING ENGINEERS 752 BEDFORD HIGHWAY HALIFAX, N.S.

GENERAL NOTES

THIS DRAWING IS THE PROPERTY OF SP DUMARESQ ARCHITECT LTD. AND MAY NOT BE USED OR REPRODUCED WITHOUT EXPRESSED WRITTEN APPROVAL. THE CONTRACTOR SHALL VERIFY ALL LEVELS AND DIMENSIONS ON SITE AND REPORT ALL DISCREPANCIES TO THE ARCHITECT BEFORE BEGINNING WORK. DO NOT SCALE DRAWING. USE FIGURED DIMENSIONS ONLY. THE CONTRACTOR SHALL BE RESPONSIBLE FOR ANY CHANGES MADE TO THE DRAWINGS WITHOUT THE ARCHITECT'S APPROVAL. READ THIS DRAWING IN CONJUNCTION WITH CONTRACT DRAWINGS AND SPECIFICATIONS.

IF DIMENSION DOES NOT MEASURE 1" DRAWINGS IS NOTE PRINTED TO SCALE DATE # ISSUE MAY 17, 2024 1 ISSUED FOR ADDENDUM



AS NOTED STAFF DRAWN BY: STAFF **REVIEWED BY:** MAY 2024 PROJECT TITLE

> SETTLEMENT **ELEMENTARY ROOF** REPLACEMENT

Project Number

ELECTRICAL ELEVATIONS AND SPECIFICATIONS

E-102